COMPASS

February 2022

# Cedar Grove Market Insights

## Cedar Grove

FEBRUARY 2022

UNDER CONTRACT

13 Total Properties \$553K Average Price

\$569K Median Price

18% Increase From Feb 2021 1% Change From Feb 2021 4% Increase From Feb 2021 11%

Properties

10

Total

Increase FromIncreaseFeb 2021Feb 2021

25% 32% Increase From Increase

\$750K

Average Price

> Increase From Feb 2021

**\$715**K

Median

Price

### **Property Statistics**

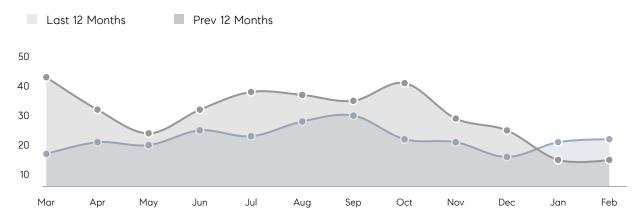
		Feb 2022	Feb 2021	% Change
Overall	AVERAGE DOM	25	51	-51%
	% OF ASKING PRICE	101%	105%	
	AVERAGE SOLD PRICE	\$750,600	\$599,778	25.1%
	# OF CONTRACTS	13	11	18.2%
	NEW LISTINGS	13	12	8%
Houses	AVERAGE DOM	27	46	-41%
	% OF ASKING PRICE	102%	105%	
	AVERAGE SOLD PRICE	\$821,667	\$601,625	37%
	# OF CONTRACTS	9	5	80%
	NEW LISTINGS	12	7	71%
Condo/Co-op/TH	AVERAGE DOM	22	90	-76%
	% OF ASKING PRICE	99%	99%	
	AVERAGE SOLD PRICE	\$644,000	\$585,000	10%
	# OF CONTRACTS	4	6	-33%
	NEW LISTINGS	1	5	-80%

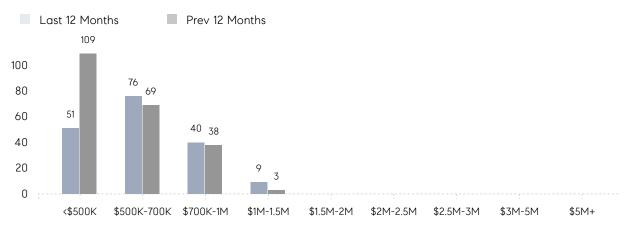
UNITS SOLD

# Cedar Grove

#### FEBRUARY 2022

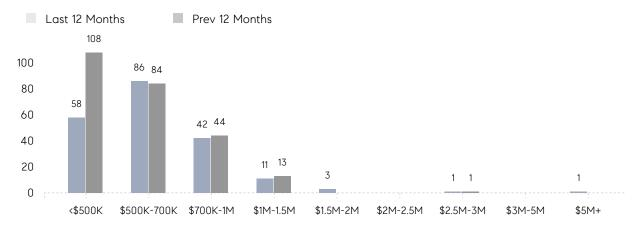
#### Monthly Inventory





### Contracts By Price Range

### Listings By Price Range



COMPASS

 $\sim$   $\sim$   $\sim$   $\sim$   $\sim$ / / / / / / / //// | | | | | / ------

Compass makes no representations or warranties, express or implied, with respect to future market conditions or prices of residential product at the time the subject property or any competitive property is complete and ready for occupancy or with respect to any report, study, finding, recommendation or other information provided by Compass herein. Moreover, no warranty, express or implied, is made or should be assumed regarding the accuracy, adequacy, completeness, legality, reliability, merchantability or fitness for a particular purpose of any information, in part or whole, contained herein. All material is presented with the understanding that Compass shall not be deemed to provide legal, accounting or other professional services. This is not intended to solicit the purchase or sale of any property. Any and all such warranties are hereby expressly disclaimed. Equal Housing Opportunity.

© Compass. All Rights Reserved. This information may not be copied, used or distributed without Compass' consent.